Published in final edited form as:

JAMA Psychiatry. 2014 November; 71(11): 1287-1295. doi:10.1001/jamapsychiatry.2014.1242.

# **Treatment of Complicated Grief in Elderly Persons:**

A Randomized Clinical Trial

M. Katherine Shear, MD, Yuanjia Wang, PhD, Natalia Skritskaya, PhD, Naihua Duan, PhD, Christine Mauro, MS, and Angela Ghesquiere, PhD

Department of Psychiatry, Columbia University College of Physicians and Surgeons, New York, New York (Shear); Columbia School of Social Work, Columbia University, New York, New York (Shear, Skritskaya); Department of Biostatistics, Mailman School of Public Health, Columbia University, New York, New York (Wang, Mauro); Division of Biostatistics, Department of Psychiatry, Columbia University, New York, New York (Duan); Brookdale Center for Healthy Aging, Hunter College of the City University of New York, New York (Ghesquiere)

#### **Abstract**

**IMPORTANCE**—Complicated grief (CG) is a debilitating condition, most prevalent in elderly persons. However, to our knowledge, no full-scale randomized clinical trial has studied CG in this population.

**OBJECTIVE**—To determine whether complicated grief treatment (CGT) produces greater improvement in CG and depressive symptoms than grief-focused interpersonal psychotherapy (IPT).

**DESIGN, SETTING, AND PARTICIPANTS**—Randomized clinical trial enrolling 151 individuals 50 years or older (mean [SD] age, 66.1 [8.9] years) scoring at least 30 on the Inventory of Complicated Grief (ICG). Participants were recruited from the New York metropolitan area from August 20, 2008, through January 7, 2013, and randomized to receive CGT or IPT. The main outcome was assessed at 20 weeks after baseline, with interim measures collected at 8, 12, and 16 weeks after baseline.

Corresponding Author: M. Katherine Shear, MD, Columbia School of Social Work, Columbia University, 1255 Amsterdam Ave, New York, NY 10027 (ks2394@columbia.edu).

Supplemental content at jamapsychiatry.com

**Author Contributions:** Dr Shear had full access to all the data in the study and takes responsibility for the integrity of the data and the accuracy of the data analysis.

Study concept and design: Shear.

Acquisition, analysis, or interpretation of data: All authors.

Drafting of the manuscript: Shear, Wang, Skritskaya, Mauro.

Critical revision of the manuscript for important intellectual content: Shear, Duan, Mauro, Ghesquiere.

Statistical analysis: Shear, Wang, Duan, Mauro. Obtained funding: Shear.

Administrative, technical, or material support: Shear, Skritskaya.

Study supervision: Shear.

Conflict of Interest Disclosures: Dr Shear received a contract from Guilford Press to write a book on grief. No other disclosures were reported.

Additional Contributions: Steven Roose, MD (Department of Psychiatry, College of Physicians and Surgeons, Columbia University, New York, New York), reviewed the ratings at week 20 for the study, for which he received no financial compensation. Kathleen Clougherty, LCSW (Department of Epidemiology, New York State Psychiatric Institute, Columbia University), supervised the delivery of interpersonal psychotherapy and was financially compensated.

**INTERVENTIONS**—Sixteen sessions of CGT (n = 74) or IPT (n = 77) delivered approximately weekly.

**MAIN OUTCOMES AND MEASURES**—Rate of treatment response, defined as a rating from an independent evaluator of much or very much improved on the Improvement subscale of the Clinical Global Impression Scale.

**RESULTS**—Both treatments produced improvement in CG symptoms. Response rate for CGT (52 individuals [70.5%]) was more than twice that for IPT (24 [32.0%]) (relative risk, 2.20 [95% CI, 1.51–3.22]; P < .001), with the number needed to treat at 2.56. Secondary analyses of CG severity and CG symptom and impairment questionnaire measures confirmed that CGT conferred a significantly greater change in illness severity (22 individuals [35.2%] in the CGT group vs 41 [64.1%] in the IPT group were still at least moderately ill [P = .001]), rate of CG symptom reduction (1.05 ICG points per week for CGT vs 0.75 points per week for IPT [ $t_{633} = 3.85$ ; P < .001]), and the rate of improvement in CG impairment (0.63 work and Social Adjustment Scale points per week with CGT and 0.39 points per week with IPT [ $t_{503} = 2.87$ ; P = .004]). Results were not moderated by participant age.

**CONCLUSIONS AND RELEVANCE**—Complicated grief treatment produced clinically and statistically significantly greater response rates for CG symptoms than a proven efficacious treatment for depression (IPT). Results strongly support the need for physicians and other health care providers to distinguish CG from depression. Given the growing elderly population, the high prevalence of bereavement in aging individuals, and the marked physical and psychological impact of CG, clinicians need to know how to treat CG in older adults.

TRIAL REGISTRATION—clinicaltrials.gov Identifier: NCT01244295

Among the 40 million Americans older than 65 years, 40% of women and 13% of men are widowed. Bereavement rates for other close relationships are also high. About 9% of bereaved older women experience complicated grief (CG), a serious mental health problem for for a serious mental health problem for for a serious mental health problem for for the serious for the deceased; and increased suicidality. The for a serious for for the deceased; and difficulty comprehending the painful reality and imagining a future with purpose and meaning, with complicating maladaptive approach and avoidance behaviors, dysfunctional thoughts, and disruptive dysregulated emotions. The *DSM-5* includes provisional criteria for CG as "persistent complex bereavement disorder" in section 3 among conditions in need of further study. A diagnosis of prolonged grief disorder is currently proposed for inclusion in the *International Classification of Diseases, 11th Revision.* Until criteria are finalized, individuals with CG can be identified reliably using the Inventory of Complicated Grief (ICG), a 19-item self-report questionnaire. Simon for provides an illustrative case example.

Interpersonal psychotherapy (IPT)<sup>14,15</sup> is a well-known evidence-based treatment for depression. Observations that CG symptoms did not respond to IPT<sup>16</sup> led us to develop a targeted CG treatment (CGT) based on an attachment theory model<sup>17–19</sup> using techniques derived from prolonged exposure,<sup>20</sup> IPT,<sup>21</sup> and motivational interviewing.<sup>22</sup> A previous randomized clinical trial<sup>23</sup> showed better response to CGT than IPT among middle-aged adults. Confirmation of this result in older adults is needed, especially because clinicians are

sometimes reluctant to use exposure-based treatment in geriatric populations<sup>24–26</sup> and because CG can be confused with depression. We now report results of a study comparing 16 sessions of CGT or IPT in older adults examining CG symptoms and impairment, depressive symptoms, treatment expectations and tolerability, and 6-month relapse rates among treatment responders.

## **Methods**

The study was approved by the institutional review boards of the New York State Psychiatric Institute and Columbia University. Written informed consent was obtained from all participants before the baseline assessment.

## Design

Study participants underwent telephone screening and in-person assessment and were randomized 1:1 using computer-generated blinded simple randomization to receive 16 sessions of CGT or IPT. Independent evaluators (including A.G.) blinded to treatment assignment conducted assessments at baseline; at 8, 16, and 20 weeks after the first treatment visit; and monthly during a naturalistic follow-up period. Participants completed self-report questionnaires at the same points and at week 12. Treatment response was determined at week 20 as a score of 1 or 2 on the Improvement subscale of the Clinical Global Impression Scale (CGI-I).<sup>27,28</sup>

#### Recruitment

Bereaved individuals 60 years or older were recruited from August 20, 2008, through January 7, 2013, to a university-based clinic using community outreach, including advertising. The minimum age was decreased to 50 years during the final 8 months of recruitment.

#### **Inclusion and Exclusion Criteria**

Participants scored at least 30 on the ICG and were confirmed by one of us (M.K.S. or N.S.) to have CG in the clinical interview establishing prolonged acute grief symptoms accompanied by complicating dysfunctional thoughts, feelings, or behaviors. <sup>29</sup> Those participants with current substance use disorder (in the past 6 months), a lifetime history of psychotic disorder, current bipolar I disorder, active suicidality requiring hospitalization, a Mini-Mental State Examination score<sup>30</sup> below 24, or a pending lawsuit or disability claim related to the death or who were undergoing concurrent psychotherapy were excluded. Antidepressant use (33 participants [21.9%]) or anxiolytic use (24 [15.9%]) was permitted if it was continuous for at least 3 months and if the dosage was unchanged for at least 6 weeks.

#### **Assessment Measures**

Independent evaluators completed the Structured Clinical Interview for *DSM-IV* Axis I Disorders<sup>31</sup> with a supplemental module for CG, the Columbia Suicide Severity Rating Scale,<sup>32</sup> and the CG-focused CGI-I,<sup>27,28</sup> a 1-item rating of CG improvement, ranged from 1 (very much improved) to 7 (very much worse). Interrater reliability of the CGI-I was determined using a randomly selected sample of these ratings (27 ratings [17.9%]). The  $\kappa$ 

coefficient was 0.68. Self-report questionnaires include the ICG; the Work and Social Adjustment Scale, <sup>33,34</sup> which rated grief interference with functioning in work, home management, private leisure, social leisure, and family relationships; the Grief-Related Avoidance Questionnaire, <sup>18</sup> which rated avoidance of loss-related situations; and the Beck Depression Inventory. <sup>35</sup>

#### **Assessment Procedures**

The independent evaluators were 3 mental health professionals blinded to treatment assignment and trained to achieve acceptable reliability on rating instruments. Nine instances of unblinding were reported in weekly meetings of the independent evaluators; 7 occurred during the follow-up period after the assessment at week 20. Assessments were audiotaped and a randomly selected sample was corated. Questions about ratings were discussed in weekly meetings, and the independent evaluators' instruction manual was updated accordingly. Week 20 ratings were reviewed with an experienced clinical researcher not connected with the study. The telephone assessments began at week 8. The CGI-I rating was based on a brief open-ended discussion with the participant and administration of CG symptom and impairment measures.

#### **Therapists**

Different therapists administered CGT and IPT, including 5 licensed clinical social workers (3 for CGT and 2 for IPT), 2 doctoral-level social workers (1 for CGT and 1 for IPT), 2 psychology doctoral students (1 for CGT and 1 for IPT), and 5 doctoral-level psychologists (2 for CGT [including N.S.] and 3 for IPT). None had prior experience working with grief. No CGT therapists had prior experience with CGT. Two of the 7 IPT therapists were experienced in providing IPT.

#### Interventions

Complicated grief treatment was delivered as in a prior study<sup>23</sup> using an unpublished manual of protocol supervised by the principal investigator (M.K.S.). The aims of CGT included resolving grief complications and facilitating natural mourning. Informed by the dual-process model,<sup>36</sup> each session contained both loss-focused and restoration-focused components. In phase 1, therapists reviewed the patient's history and bereavement experience, introduced a grief-monitoring diary, explained CG and CGT, began work on aspirational goals, and held a conjoint session with a significant other. Phase 2 included exposure-based procedures termed *imaginal* and *situational revisiting*, work with memories and pictures, and a continued focus on personal goals. Phase 3 was a midcourse review, and phase 4 included an imaginal conversation with the deceased, completion and consolidation of treatment aims, and attention to treatment termination. Additional information can be obtained from the Center for Complicated Grief (http://www.complicatedgrief.org).

Interpersonal psychotherapy was delivered according to a published manual<sup>37</sup> and supervised by one of the manual's authors. During the introductory phase, mood symptoms were reviewed and identified, an interpersonal inventory was obtained, and the interpersonal model was explained. Therapists used a grief focus, accompanied by a secondary focus on role transition or interpersonal disputes if indicated. Therapists helped patients to see how

bereavement and other interpersonal events can affect emotions and mood. They discussed the patient's relationship with the deceased, encouraged a realistic assessment of the positive and negative aspects of this relationship, reviewed the circumstances of the death, and worked to help the patient develop or enhance satisfying relationships and activities in the present. In the termination phase, gains were reviewed, future plans were made, and feelings about ending treatment were discussed.

Treatment fidelity assessment showed good discrimination between treatments and a strong association between CGT procedures and response to treatment (M.K.S., Y.W., N.S., N.D., C.M., and A.G., unpublished data, April 2014).

#### Statistical Analysis

The study was designed to examine the difference in the rate of response to CGT compared with IPT among all randomized patients (n = 151). Statistical significance was defined as P < .05 with a 2-tailed test. Data were analyzed using commercially available software (SAS, version 9.3). We first used descriptive analyses to check the range and distribution of all variables at baseline. We further checked to ensure equivalent distribution of prognostic factors across study arms at baseline, including all key demographic and clinical variables. We used  $\chi^2$  tests to compare group differences at baseline for categorical outcomes. Two-sample t tests were used for normally distributed continuous outcomes; otherwise, Wilcoxon rank sum tests were used.

The difference in response rates for IPT and CGT at week 20 was analyzed based on the intention-to-treat principle, including all randomized participants. We used a weighted  $\chi^2$ test, with inverse probability weighting, a widely used statistical technique, to adjust for missing an assessment at week 20.<sup>39–41</sup> This 2-stage procedure first determines predictors of assessment completion. We used a logistic regression model that included a range of predictor variables (treatment assignment, sex, age, race, marital status, educational level, employment level, relationship to the deceased, time since the loss, violent death status, baseline ICG score, lifetime major depression, lifetime posttraumatic stress disorder [PTSD] status, and current antidepressant and anxiolytic use) to compute the probability of completing a follow-up assessment at week 20. A weight variable (denoted as w<sub>i</sub>) based on the inverse of this probability was created. Each completed week 20 assessment was multiplied by  $w_i$  so that greater weight was assigned to results from participants more similar to those who were less likely to complete the assessment (ie, more likely to be missing). Robust variance estimators were computed to account for the uncertainties due to estimating those weights. As a sensitivity analysis, unweighted analyses were performed for treatment completers only and for the intention-to-treat sample with an assessment at week 20. We further calculated the number needed to treat as 1/(proportion responding to CGT – proportion responding to IPT) as an estimate of the number of patients who would need to be treated with CGT instead of IPT to get 1 additional response.

We conducted several secondary analyses. The Severity subscale of the CGI was analyzed using a weighted  $\chi^2$  test, with inverse probability weighting to account for missing data. Longitudinal analyses were performed using mixed-effects linear models with random intercepts and random slopes to compare the rate of change in CG and depressive symptom

scores between the CGT and IPT groups. Measures of CG symptoms included the ICG, Work and Social Adjustment Scale, and Grief-Related Avoidance Questionnaire. Depressive symptoms were assessed using the Beck Depression Inventory. Last, exploratory analyses tested for moderator effects on the primary outcome by examining the interaction of treatment by moderator in an inverse probability weighting-based logistic regression model.

#### **Power Analysis**

Power analysis for the primary outcome variable, CGI-I score of at least 2, was computed based on the  $\chi^2$  test using commercially available software (PASS, version 12.0).<sup>42</sup> With the proposed sample of 160, assuming a 15% unavailability for and loss to follow-up and a 2-sided significance level of .05, we had sufficient power of greater than 80% to detect a 25% to 30% difference in the proportion responding. For example, with a 25% response in the IPT arm, we had 91% power to detect a 52% response in the CGT arm (ie, a difference of 27%).

## Results

## Sample Recruitment and Retention

The study flowchart is provided in Figure 1. Briefly, 510 individuals completed the telephone screen. Of these, 238 were deemed likely to have positive findings for CG, signed a written informed consent, and underwent assessment for eligibility in person. One hundred fifty-three participants (95.6% of the proposed sample) were randomized to CGT (n=75) or to IPT (n=78). Two randomized participants (1 in the CGT group and 1 in the IPT group) were subsequently determined to be ineligible before beginning treatment and were excluded from the study cohort. Six others (2 in CGT and 4 in IPT) never attended a treatment session. Among those who began treatment, completion rates were 59 individuals (82%) for CGT and 59 (81%) for IPT. Sixty-five CGT (87.8%) and 68 IPT (88.3%) participants completed the week 20 assessment.

## **Baseline Sample Characteristics**

Baseline sample characteristics are summarized in Table 1. All continuous variables were normally distributed, with the exception of time since the bereavement. The mean age of the participants was 66.1 (range, 50–91) years. The oldest elderly participants (75 years) constituted 31 participants (20.5% of the sample). The sample was predominantly white (86.1%) and female (81.5%). Educational background was diverse, ranging from a high school degree or less (10.6%) to completion of postgraduate degrees; however, overall the sample was highly educated, with 52.3% having postgraduate degrees.

Median time since the loss was 3.2 (range, 0.5–45.3) years. For the total sample, 13.2% of the losses were violent; 46.4% lost a spouse or partner; 27.2% lost a parent; 18.5% lost a child; and 7.9% lost another relative or a friend. Mean (SD) baseline ICG score was 46.1 (9.4). Current mood and anxiety disorders were common: 45.7% met criteria for current major depression, 24.5% for generalized anxiety disorder, 15.2% for PTSD, and 11.9% for panic disorder. Incidence of current PTSD was higher in the CGT group (16 [21.6%] vs 7 [9.1%]; P= .03). More than half of the participants had experienced suicidal thinking since

the loss of the loved one (44 [57.1%] in the IPT and 46 [62.2%] in the CGT group). We found no other significant differences between the 2 randomized groups (Table 1).

## **Treatment Expectations and Exposure**

We measured treatment expectations<sup>43</sup> during the first phase of treatment. Mean (SD) expectations for CGT and IPT were modestly positive and not different (6.6 [1.7] vs 6.2 [1.8], respectively;  $t_{115} = -1.18$ ; P = .24). Most participants (81.9% in CGT and 80.8% in IPT) completed treatment. Among the treatment completers, the mean (SD) number of sessions before week 20 was 15.1 (1.3 [range, 11–16]) in the CGT group and 15.3 (1.0 [range, 11–16]) in the IPT group. Among those who started treatment, the mean (SD) number of sessions before dropout for the CGT group was 8.2 (4.3 [range, 1–15]); for the IPT group, 9.2 (4.5 [range, 1–14]).

### **Primary Outcome Analyses**

In an intention-to-treat analysis with inverse probability weighting, the rate of response was substantially and significantly greater for CGT than for IPT. Among those receiving CGT, 52 individuals (70.5%; 95% CI, 60.3%–82.6%) responded compared with 24 (32.0%; 95% CI, 22.7%–45.2%) among those receiving IPT (cohort relative risk, 2.20 [95% CI, 1.51–3.22]; P < .001; number needed to treat, 2.56) (Figure 2). When adjusted for current PTSD, the relative risk was 2.08 (95% CI, 1.42–3.07; P < .001). The number needed to treat in the adjusted analysis was 2.60.

For sensitivity analyses, we conducted the intention-to-treat analysis using those participants who completed the assessment without weighting (65 participants in CGT and 68 participants in IPT) and found results almost identical to those in the primary analysis. Response rates were 69.2% for CGT and 33.8% for IPT. Similar findings were obtained in a per-protocol analysis using treatment completers without weighting, with response rates of 69.0% for CGT and 36.1% for IPT.

#### **Secondary Treatment Outcome Analyses**

We found a significant difference in the CGI Severity subscale score between the CGT and IPT treatment groups at week 20 (P= .001). Of those in the IPT group, 41 (64.1%) were still at least moderately ill vs 22 (35.2%) in the CGT treatment group.

Longitudinal analysis showed that the rate of improvement in the ICG was 1.05 points per week with CGT compared with 0.75 points per week with IPT ( $t_{633} = 3.85$ ; P < .001), a cumulative difference of 6.10 points during the 20-week study period. Overall mean reduction in ICG score was 21.10 points for CGT and 15.00 points for IPT, and mean ICG scores at week 20 differed significantly ( $t_{633} = 2.58$ ; P = .01). The rate of improvement in the Work and Social Adjustment Scale was 0.63 points per week with CGT and 0.39 points per week with IPT ( $t_{503} = 2.87$ ; P = .004); in the Grief-Related Avoidance Questionnaire, 0.56 points per week with CGT and 0.33 points per week with IPT ( $t_{108} = 2.02$ ; P < .05); and in the Beck Depression Inventory, 0.60 points per week with CGT and 0.41 points per week with IPT ( $t_{353} = 2.21$ ; P = .03). Results are summarized in Table 2 and graphically represented in Figure 3.

#### **Moderator Analyses**

We found no statistically significant moderating effects on response by race, age, educational level, sex, time since the loss, relationship to the deceased, violent death, antidepressant or anxiolytic use, presence of current major depression, PTSD, panic disorder, generalized anxiety disorder, or Mini-Mental State Examination total score (eTable in the Supplement).

#### 6-Month Follow-up

Assessments by the independent evaluators were obtained for 112 of 151 participants (74.2%). Results revealed that response was maintained for 38 of 38 CGT responders (100.0%) and 19 of 22 IPT responders (86.4%).

## **Discussion**

Results of this study indicate that CGT is statistically and clinically superior to IPT in ameliorating CG symptoms and impairment and statistically superior in the rate of improvement in depression. Complicated grief treatment was well tolerated, with no discontinuation due to adverse effects and an 18% dropout rate (n = 13), which did not differ from the dropout rate for IPT (19% [n = 14]). Response was maintained at 6 months for 100.0% of CGT responders and 86.4% of IPT responders.

Interpersonal psychotherapy is a well-established, proven efficacious treatment for depression. 44,45 By contrast, CG response to IPT was low in 2 randomized clinical studies in different age groups and different cities, underscoring the importance of distinguishing CG from depression.

Complicated grief is a stress response syndrome, and CGT uses revisiting procedures derived from prolonged exposure for PTSD,<sup>20,46</sup> a treatment that has been controversial for elderly patients.<sup>24</sup> Two pilot studies of prolonged exposure in older persons with PTSD show good acceptance and response.<sup>25,26</sup> We also found good efficacy, tolerability, and durability for CGT. Thus, older adults appear to tolerate emotional activation reasonably well and respond to these procedures similarly to younger adults.

Our study population was predominantly female, white, and highly educated. Our results might not generalize to men, nonwhite patients, or less educated individuals or to those groups excluded from the study. However, a prior study<sup>47</sup> found no difference in treatment response among African American compared with white participants. In addition, our participants lost a range of loved ones in many different ways, suggesting that results can be generalized across a wide range of bereavement situations.

Some controversy still exists regarding CG diagnostic criteria, the syndrome name, and the timing of diagnosis. Different criteria produce different population-based rates, <sup>48</sup> and using different criteria might produce somewhat different outcomes than we observed. However, the ICG is a widely used approach to assess this condition and is used throughout the world in a range of settings. <sup>47,49–53</sup> A recent study described it as "the gold standard for measurement of complicated grief in older adults." <sup>54(p 232)</sup>

The CGI-I is a single-item Likert rating, which generally is not ideal. However, this scale has been used widely in clinical trials for decades. <sup>55</sup> We documented good interrater reliability. Results for other measures of CG symptoms and impairment were consistent with CGI-I findings. We did not collect systematic data regarding blinding of the independent evaluators; however, the independent evaluators reported instances of unblinding in weekly meetings. Nine such occurrences were documented, with only 2 occurring before the posttreatment assessment.

We used different therapists to administer CGT and IPT, so observed differences might have been confounded by therapist factors. However, clinicians who administered the treatments were well matched with respect to professional education and experience. Interpersonal psychotherapy is not more difficult to learn than CGT, and anecdotally, patients clearly liked their IPT therapists (patient oral communication to M.K.S.). Therapist factors seem unlikely to be confounding our results.

## **Conclusions**

Complicated grief is an underrecognized public health problem that likely affects millions of people in the United States, many of them elderly. To our knowledge, few treatment studies of this condition and no previous full-scale randomized clinical trial with older adults have been performed. Our sample had a mean age of 66.1 years, with most ranging in age from 60 to 74 years, and 20.5% were 75 years or older. Given a growing elderly population, increased rates of bereavement with age, and the distress and impairment associated with CG, effective treatment should have important public health benefits.

# **Supplementary Material**

Refer to Web version on PubMed Central for supplementary material.

# Acknowledgments

Funding/Support: This study was supported by grant R01MH070741 from the National Institute of Mental Health.

**Role of the Funder/Sponsor:** The funding source had no role in the design and conduct of the study; collection, management, analysis, and interpretation of the data; preparation, review, or approval of the manuscript; and decision to submit the manuscript for publication.

## References

- Federal Interagency Forum on Aging Related Statistics. Older Americans 2012: key indicators of well-being. 2012. http://www.agingstats.gov/agingstatsdotnet/Main\_Site/Data/2012\_Documents/ Docs/EntireChartbook.pdf. Accessed August 30, 2012
- 2. Williams BR, Sawyer Baker P, Allman RM. Nonspousal family loss among community-dwelling older adults. Omega J Death Dying. 2005; 51(2):125–142.
- 3. Williams BR, Sawyer Baker P, Allman RM, Roseman JM. Bereavement among African American and white older adults. J Aging Health. 2007; 19(2):313–333. [PubMed: 17413138]
- 4. Kersting A, Brähler E, Glaesmer H, Wagner B. Prevalence of complicated grief in a representative population-based sample. J Affect Disord. 2011; 131(1–3):339–343. [PubMed: 21216470]
- 5. Shear MK, Simon N, Wall M, et al. Complicated grief and related bereavement issues for *DSM-5*. Depress Anxiety. 2011; 28(2):103–117. [PubMed: 21284063]

6. Bryant RA. Prolonged grief: where to after *Diagnostic and Statistical Manual of Mental Disorders,* 5th Edition? Curr Opin Psychiatry. 2014; 27(1):21–26. [PubMed: 24270486]

- Latham AE, Prigerson HG. Suicidality and bereavement: complicated grief as psychiatric disorder presenting greatest risk for suicidality. Suicide Life Threat Behav. 2004; 34(4):350–362. [PubMed: 15585457]
- 8. Szanto K, Prigerson H, Houck P, Ehrenpreis L, Reynolds CF III. Suicidal ideation in elderly bereaved: the role of complicated grief. Suicide Life Threat Behav. 1997; 27(2):194–207. [PubMed: 9260302]
- 9. Szanto K, Shear MK, Houck PR, et al. Indirect self-destructive behavior and overt suicidality in patients with complicated grief. J Clin Psychiatry. 2006; 67(2):233–239. [PubMed: 16566618]
- American Psychiatric Association. Diagnostic and Statistical Manual of Mental Disorders. 5th. Washington, DC: American Psychiatric Association; 2013.
- Maercker A, Brewin CR, Bryant RA, et al. Proposals for mental disorders specifically associated with stress in the *International Classification of Diseases-11*. Lancet. 2013; 381(9878):1683–1685. [PubMed: 23583019]
- Prigerson HG, Maciejewski PK, Reynolds CF III, et al. Inventory of Complicated Grief: a scale to measure maladaptive symptoms of loss. Psychiatry Res. 1995; 59(1–2):65–79. [PubMed: 8771222]
- 13. Simon NM. Treating complicated grief. JAMA. 2013; 310(4):416–423. [PubMed: 23917292]
- Klerman, GL., Weissman, MM., Rounsaville, BJ., Chevron, ES. Interpersonal Psychotherapy of Depression: A Brief, Focused, Specific Strategy. New York, NY: Basic Books; 1984.
- Weissman, M., Markowitz, J., Klerman, G. Comprehensive Guide to Interpersonal Psychotherapy for Depression. New York, NY: Basic Books; 2000.
- 16. Shear MK, Frank E, Foa E, et al. Traumatic grief treatment: a pilot study. Am J Psychiatry. 2001; 158(9):1506–1508. [PubMed: 11532739]
- 17. Shear K, Shair H. Attachment, loss, and complicated grief. Dev Psychobiol. 2005; 47(3):253–267. [PubMed: 16252293]
- Shear K, Monk T, Houck P, et al. An attachment-based model of complicated grief including the role of avoidance. Eur Arch Psychiatry Clin Neurosci. 2007; 257(8):453–461. [PubMed: 17629727]
- 19. Shear MK. Exploring the role of experiential avoidance from the perspective of attachment theory and the dual process model. Omega (Westport). 2010; 61(4):357–369. [PubMed: 21058614]
- Foa EB, Rothbaum BO, Riggs DS, Murdock TB. Treatment of posttraumatic stress disorder in rape victims: a comparison between cognitive-behavioral procedures and counseling. J Consult Clin Psychol. 1991; 59(5):715–723. [PubMed: 1955605]
- Klerman, G., Weissman, M., Rounseville, B., Chevron, E. Interpersonal Psychotherapy of Depression. New York, NY: Basic Books; 1984.
- Rosengren, DB. Building Motivational Interviewing Skills: A Practicioner Workbook. New York, NY: Guilford Press; 2009.
- 23. Shear K, Frank E, Houck PR, Reynolds CF III. Treatment of complicated grief: a randomized controlled trial. JAMA. 2005; 293(21):2601–2608. [PubMed: 15928281]
- 24. Thorp, SR., Sones, HM., Cook, JM. Prolonged exposure therapy for older combat veterans in the Veterans Affairs Health Care System. In: Sorocco, KH., Lauderdale, S., editors. Cognitive Behavior Therapy with Older Adults: Innovations Across Care Settings. New York, NY: Springer Publishing Co; 2011. p. 421-442.
- Thorp SR, Stein MB, Jeste DV, Patterson TL, Wetherell JL. Prolonged exposure therapy for older veterans with posttraumatic stress disorder: a pilot study. Am J Geriatr Psychiatry. 2012; 20(3): 276–280. [PubMed: 22273763]
- 26. Yoder MS, Lozano B, Center KB, Miller A, Acierno R, Tuerk PW. Effectiveness of prolonged exposure for PTSD in older veterans. Int J Psychiatry Med. 2013; 45(2):111–124. [PubMed: 23977816]
- 27. Guy, W. The ECDEU Assessment Manual for Psychopharmacology-Revised. Rockville, MD: US Dept Health, Education, and Welfare, Public Health Service, Alcohol, Drug Abuse, and Mental Health Administration, NIMH Psychopharmacology Research Branch, Division of Extramural

- Research Programs; 1976. Clinical Global Impression Scale; p. 218-222.DHEW publication ADM 76-338
- 28. Busner J, Targum SD, Miller DS. The Clinical Global Impressions Scale: errors in understanding and use. Compr Psychiatry. 2009; 50(3):257–262. [PubMed: 19374971]
- 29. Shear MK. Grief and mourning gone awry: pathway and course of complicated grief. Dialogues Clin Neurosci. 2012; 14(2):119–128. [PubMed: 22754284]
- 30. Folstein MF, Folstein SE, McHugh PR. "Mini-Mental State": a practical method for grading the cognitive state of patients for the clinician. J Psychiatr Res. 1975; 12(3):189–198. [PubMed: 1202204]
- 31. First, M., Spitzer, R., Gibbon, M., Williams, J. Structured Clinical Interview for DSM-IV Axis I Disorders, Research Version, Non-patient Edition (SCID-I/NP). New York, NY: Biometrics Research; 2002.
- 32. Posner K, Brown GK, Stanley B, et al. The Columbia-Suicide Severity Rating Scale: initial validity and internal consistency findings from three multisite studies with adolescents and adults. Am J Psychiatry. 2011; 168(12):1266–1277. [PubMed: 22193671]
- 33. Hafner J, Marks I. Exposure in vivo of agoraphobics: contributions of diazepam, group exposure, and anxiety evocation. Psychol Med. 1976; 6(1):71–88. [PubMed: 6985]
- 34. Mundt JC, Marks IM, Shear MK, Greist JH. The Work and Social Adjustment Scale: a simple measure of impairment in functioning. Br J Psychiatry. 2002; 180:461–464. [PubMed: 11983645]
- 35. Beck AT, Steer RA, Carbin MG. Psychometric properties of the Beck Depression Inventory: twenty-five years of evaluation. Clin Psychol Rev. 1988; 8(1):77–100.
- 36. Stroebe M, Schut H. The dual process model of coping with bereavement: rationale and description. Death Stud. 1999; 23(3):197–224. [PubMed: 10848151]
- Hinrichsen, GA., Clougherty, KF. Interpersonal Psychotherapy for Depressed Older Adults.
   Washington, DC: American Psychological Association; 2006.
- 38. SAS Institute Inc. Base SAS 9.3 Procedures Guide. Cary, NC: SAS Institute Inc; 2011.
- 39. Brick JM, Kalton G. Handling missing data in survey research. Stat Methods Med Res. 1996; 5(3): 215–238. [PubMed: 8931194]
- 40. National Research Council of the National Academies. The Prevention and Treatment of Missing Data in Clinical Trials. Washington, DC: National Academies Press; 2010.
- 41. Seaman SR, White IR. Review of inverse probability weighting for dealing with missing data. Stat Methods Med Res. 2013; 22(3):278–295. [PubMed: 21220355]
- 42. Hintze, J. PASS 12. Kaysville, Utah: NCSS LLC; 2013.
- 43. Devilly GJ, Borkovec TD. Psychometric properties of the Credibility/Expectancy Questionnaire. J Behav Ther Exp Psychiatry. 2000; 31(2):73–86. [PubMed: 11132119]
- 44. Cuijpers P, Andersson G, Donker T, van Straten A. Psychological treatment of depression: results of a series of meta-analyses. Nord J Psychiatry. 2011; 65(6):354–364. [PubMed: 21770842]
- 45. van Schaik A, van Marwijk H, Ader H, et al. Interpersonal psychotherapy for elderly patients in primary care. Am J Geriatr Psychiatry. 2006; 14(9):777–786. [PubMed: 16943174]
- 46. Foa EB, Meadows EA. Psychosocial treatments for posttraumatic stress disorder: a critical review. Annu Rev Psychol. 1997; 48:449–480. [PubMed: 9046566]
- 47. Cruz M, Scott J, Houck P, Reynolds CF III, Frank E, Shear MK. Clinical presentation and treatment outcome of African Americans with complicated grief. Psychiatr Serv. 2007; 58(5):700–702. [PubMed: 17463353]
- 48. Langner R, Maercker A. Complicated grief as a stress response disorder: evaluating diagnostic criteria in a German sample. J Psychosom Res. 2005; 58(3):235–242. [PubMed: 15865947]
- 49. Hargrave PA, Leathem JM, Long NR. Peritraumatic distress: its relationship to posttraumatic stress and complicated grief symptoms in sudden death survivors. J Trauma Stress. 2012; 25(3):344–347. [PubMed: 22685096]
- 50. Marques L, Bui E, LeBlanc N, et al. Complicated grief symptoms in anxiety disorders: prevalence and associated impairment. Depress Anxiety. 2013; 30(12):1211–1216. [PubMed: 23495105]

51. Meert KL, Templin TN, Michelson KN, et al. The Bereaved Parent Needs Assessment: a new instrument to assess the needs of parents whose children died in the pediatric intensive care unit. Crit Care Med. 2012; 40(11):3050–3057. [PubMed: 22890254]

- 52. Nanni MG, Biancosino B, Grassi L. Pre-loss symptoms related to risk of complicated grief in caregivers of terminally ill cancer patients. J Affect Disord. 2014; 160:87–91. [PubMed: 24445130]
- 53. Pini S, Gesi C, Abelli M, et al. The relationship between adult separation anxiety disorder and complicated grief in a cohort of 454 outpatients with mood and anxiety disorders. J Affect Disord. 2012; 143(1–3):64–68. [PubMed: 22832169]
- 54. Newson RS, Boelen PA, Hek K, Hofman A, Tiemeier H. The prevalence and characteristics of complicated grief in older adults. J Affect Disord. 2011; 132(1–2):231–238. [PubMed: 21397336]
- 55. Busner J, Targum SD. The Clinical Global Impressions Scale: applying a research tool in clinical practice. Psychiatry (Edgmont). 2007; 4(7):28–37.

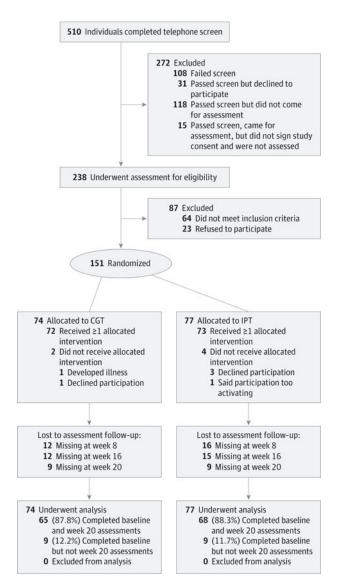
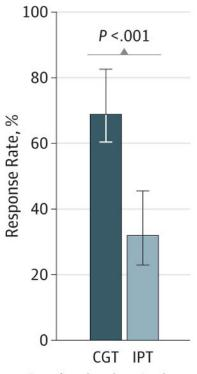


Figure 1. Study Flowchart

CGT indicates complicated grief treatment; IPT, interpersonal psychotherapy.



Randomization Assignment

Figure 2. Response Rates at Week 20 Adjusted for Missing Data by Inverse Probability Weighting

Among those receiving complicated grief treatment (CGT), 52 individuals (70.5%; 95% CI, 60.3%–82.6%) responded compared with 24 (32.0%; 95% CI, 22.7%–45.2%) among those receiving interpersonal psychotherapy (IPT). Whiskers indicate 95% confidence intervals.

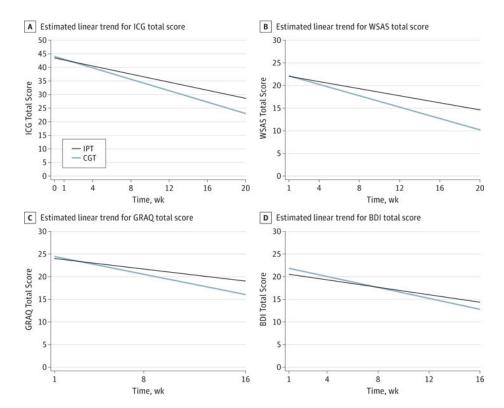


Figure 3. Estimated Linear Trends for Symptom and Functioning Measures Based on the Mixed-Effects Model

A, Estimated linear trends for mean total scores on the Inventory of Complicated Grief (ICG) (total range, 0–76). B, Estimated linear trends for mean total scores on the Work and Social Adjustment Scale (WSAS) (total range, 0–40). C, Estimated linear trends for mean total scores on the Grief-Related Avoidance Questionnaire (GRAQ) (total range, 0–60). D, Estimated linear trends for mean total scores on the Beck Depression Inventory (BDI) (total range, 0–63). Scores are totaled by study week for complicated grief treatment (CGT) and interpersonal psychotherapy (IPT) groups in the intention-to-treat sample estimated from a linear mixed-effects model with random intercepts and random slopes.

**Author Manuscript** 

Table 1

Shear et al.

Baseline Comparison of Treatment Groups

P Value .57 47 45 .26 .05 92: .58 .92 69: .48 .72 Statistic $^b$ z = 0.390.56 7.83 1.18 0.12 0.52 1.28 1.96 0.01 0.650.51 3.9 (0.5-45.3) CGT (n = 74)19 (25.7) 19 (25.7) 12 (16.2) 14 (18.9) 35 (47.3) 17 (23.0) 51 (68.9) 37 (50.0) 13 (17.6) 32 (43.2) 36 (48.6) 14 (18.9) 12 (16.2) 10 (13.5) 62 (83.8) 4 (5.4) 4 (5.4) 6 (8.1) 65.7 (9.0) 2.7 (0.5-38.1) IPT (n = 77) $Group^a$ 8 (10.4) 12 (15.6) 9 (11.7) 14 (18.2) 13 (16.9) 17 (22.1) 36 (46.8) 10 (13.0) 68 (88.3) 42 (54.5) 11 (14.3) 38 (49.4) 22 (28.6) 11 (14.3) 16 (20.8) 33 (42.9) 51 (66.2) 6 (7.8) 66.5 (8.8) 3.2 (0.5-45.3) All (N = 151)**16** (10.6) 79 (52.3) **29** (19.2) 25 (16.6) 70 (46.4) 41 (27.2) 69 (45.7) 28 (18.5) 130 (86.1) 28 (18.5) 28 (18.5) 26 (17.2) 71 (47.0) 28 (18.5) 20 (13.2) 12 (7.9) 12 (7.9) 102 (67.5) 66.1 (8.9) Time since loss, median (range), y Widowed (not remarried) Separated/divorced High school or less Hispanic or Latino Completed college Educational level Partial college Never married Person who died Spouse/partner Age, mean (SD) Characteristic Postgraduate Race/ethnicity Marital status Violent death Lifetime Married Current Male sex White Parent Child Other MDD

Page 16

Shear et al.

Characteristic       All (N = 151)         Pamic disorder       18 (11.9)         Current       28 (18.5)         PTSD       23 (15.2)         Current       31 (20.5)         Current generalized anxiety       31 (20.5)         Current generalized anxiety       37 (24.5)         ICG score, mean $(SD)^c$ 46.1 (9.4)         BDI score, mean $(SD)^c$ 22.0 (10.3)         Suicidal thinking since the $CG$ -related death       90 (59.6)         CGI severity rating       0         Normal       0         Mildly ill       2 (1.5)         Moderately ill       46 (34.8)         Markedly ill       78 (59.1)	1) IPT (n = 77) 7 (9.1) 10 (13.0) 7 (9.1) 11 (14.3) 20 (26.0) 46.0 (9.7) 46.0 (9.7) 21.8 (10.0) 23.9 (14.1) 20.5 (8.3) 44 (57.1)	CGT (n = 74)  11 (14.9)  18 (24.3)  16 (21.6)  20 (27.0)  17 (23.0)  46.1 (9.1)  22.3 (10.8)	Statisticb 1.20 3.21 4.59 3.75 0.18 -0.09 -0.07 -1.22	27
rent time time time time tigeneralized anxiety ore, mean (SD) <sup>c</sup> score, mean (SD) <sup>f</sup> score, mean (SD) <sup>f</sup> store, mean (SD) <sup>f</sup> ore, mean (SD) <sup>f</sup> score, mean (SD) store, mean (SD) althinking since the CG-related death verity rating mal lerline ill lerately ill kedly ill	7 (9.1) 10 (13.0) 7 (9.1) 11 (14.3) 20 (26.0) 46.0 (9.7) 21.8 (10.0) 23.9 (14.1) 20.5 (8.3) 44 (57.1)	11 (14.9) 18 (24.3) 16 (21.6) 20 (27.0) 17 (23.0) 46.1 (9.1) 22.3 (10.8) 23.9 (12.7)	3.21 4.59 4.59 3.75 0.18 -0.09 -0.07	.03
ent time  cent time time tigeneralized anxiety ore, mean (SD) <sup>c</sup> score, mean (SD) <sup>e</sup> 2 score, mean (SD) score,	7 (9.1) 10 (13.0) 7 (9.1) 11 (14.3) 20 (26.0) 46.0 (9.7) 21.8 (10.0) 23.9 (14.1) 20.5 (8.3) 44 (57.1)	11 (14.9) 18 (24.3) 16 (21.6) 20 (27.0) 17 (23.0) 46.1 (9.1) 22.3 (10.8)	3.21 4.59 4.59 3.75 0.18 -0.09 -0.07	.07 .03 .0466767
time time time tigeneralized anxiety ore, mean (SD) <sup>c</sup> score, mean (SD) <sup>d</sup> score, mean (SD) <sup>f</sup> core, mean (SD) <sup>f</sup> lthinking since the CG-related death verity rating mal lerline ill lerately ill kedly ill	10 (13.0) 7 (9.1) 11 (14.3) 20 (26.0) 46.0 (9.7) 21.8 (10.0) 23.9 (14.1) 20.5 (8.3) 44 (57.1)	18 (24.3) 16 (21.6) 20 (27.0) 17 (23.0) 46.1 (9.1) 22.3 (10.8) 23.9 (12.7)	3.21 4.59 3.75 0.18 -0.09 -0.27 -0.27	.03 .0466767
rime  t generalized anxiety  ore, mean (SD) <sup>c</sup> score, mean (SD) <sup>g</sup> core, mean (SD) <sup>g</sup> in score, mean (SD) <sup>g</sup> ore, mean (SD) <sup>f</sup> al thinking since the CG-related death  verity rating  mal  lerline ill  lerately ill  kedly ill	7 (9.1) 11 (14.3) 20 (26.0) 46.0 (9.7) 21.8 (10.0) 23.9 (14.1) 20.5 (8.3) 44 (57.1)	16 (21.6) 20 (27.0) 17 (23.0) 46.1 (9.1) 22.3 (10.8) 23.9 (12.7)	4.59 3.75 0.18 -0.09 -0.27 -0.02	.03
iety 4  (a) (b) (c) (c) (c) (c) (c) (c) (c) (c) (c) (c	7 (9.1) 11 (14.3) 20 (26.0) 46.0 (9.7) 21.8 (10.0) 23.9 (14.1) 20.5 (8.3) 44 (57.1)	16 (21.6) 20 (27.0) 17 (23.0) 46.1 (9.1) 22.3 (10.8) 23.9 (12.7)	3.75 3.75 0.18 -0.09 -0.02 -0.02	.03 .046 .67
iety 4  10  10  20  21  21  21  22  22  23  24  24  24  26  27  26  27  26  27  27  28  28  28  29  20  20  20  20  20  20  20  20  20	20 (26.0) 46.0 (9.7) 21.8 (10.0) 23.9 (14.1) 20.5 (8.3) 44 (57.1)	20 (27.0) 17 (23.0) 46.1 (9.1) 22.3 (10.8) 23.9 (12.7)	3.75 0.18 -0.09 -0.27 -0.02	.046
iety 4  (a) (b) (c) (c) (c) (c) (d) (d) (d) (d) (d) (d) (d) (d) (d) (d	20 (26.0) 46.0 (9.7) 21.8 (10.0) 23.9 (14.1) 20.5 (8.3) 44 (57.1)	17 (23.0) 46.1 (9.1) 22.3 (10.8) 23.9 (12.7)	0.18 -0.09 -0.27 -0.02	.93
)d 27	46.0 (9.7) 21.8 (10.0) 23.9 (14.1) 20.5 (8.3) 44 (57.1)	46.1 (9.1) 22.3 (10.8) 23.9 (12.7)	-0.09 -0.27 -0.02 -1.22	.93
$(SD)^d$ 27 $(SD)^e$ 27 $(SD)^f$ 2 $(SD)^f$ 2 $(SD)^f$ 3 $(SD)^f$ 3 $(SD)^f$ 3	21.8 (10.0) 23.9 (14.1) 20.5 (8.3) 44 (57.1)	23.9 (12.7)	-0.27 -0.02 -1.22	
(SD)¢ 2. iD)f 2 nce the CG-related death	23.9 (14.1) 20.5 (8.3) 44 (57.1)	23.9 (12.7)	-0.02	<i>6L</i> :
nce the CG-related death	20.5 (8.3)	î o	-1.22	66:
nce the CG-related death	44 (57.1)	22.4 (9.7)		.23
		46 (63.0)	0.54	.46
ine ill ill tely ill				
	0	0		
	0	0		
	2 (2.9)	0	-	Ç.
	23 (33.8)	23 (35.9)	1.93	ęc.
	40 (58.8)	38 (59.4)		
Severely ill 6 (4.5)	3 (4.4)	3 (4.7)		
Antidepressant use 33 (21.9)	15 (19.5)	18 (24.3)	0.52	.47
Anxiolytic use 24 (15.9)	12 (15.6)	12 (16.2)	0.01	.92
Nonpsychotropic prescription medications used, No.				
Mean 2.1	2.1	2.2	910	70
Median (range) 1 (0–10)	1 (0–8)	2 (0-10)	-0.10	o.
Psychotropic prescription medications used, No.				
Mean 0.7	0.7	8.0	31.0	74
Median (range) 0 (0–5)	0 (0–5)	0.5 (0-4)	-0.75	.40

Page 17

**Author Manuscript** 

		$\mathrm{Group}^a$		Test	
Characteristic	All $(N = 151)$	All $(N = 151)$ IPT $(n = 77)$	CGT(n = 74)	St	P Value
Use of psychotropic medicines	67 (44.4)	30 (39.0)	37 (50.0)	1.86	.17
MMSE total score, mean (SD)	28.2 (1.6)	28.1 (1.6)	28.2 (1.6)	-0.23	.82

Complicated Grief; IPT, interpersonal psychotherapy; MDD, major depressive disorder; MMSE, Mini-Mental State Examination; PTSD, posttraumatic stress disorder; WSAS, Work and Social Adjustment Abbreviations: BDI, Beck Depression Inventory; CG, complicated grief; CGI, Clinical Global Impression Scale; CGT, CG treatment; GRAQ, Grief-Related Avoidance Questionnaire; ICG, Inventory of

<sup>a</sup>Unless otherwise indicated, data are expressed as number (percentage) of patients. Percentages have been rounded and might not total 100.

b 2 Tests were used to compare group differences at baseline for categorical outcomes. Two-sample tests were used for normally distributed continuous outcomes; otherwise, Wilcoxon rank sum tests were used.

 $^{c}$ Total score range, 0 to 76.

 $^{d}$ Total score range, 0 to 40.

eTotal score range, 0 to 60.

fTotal score range, 0 to 63.

Page 18

**Author Manuscript** 

Table 2

Summary of Analyses for Secondary Outcomes

	B	Before Treatment	A	After Treatment	Estimated Difference Between	
Measure and Treatment Arm	No. of Participants	Observed Score, Mean (95% CI) No. of Participants Observed Score, Mean (95% CI)	No. of Participants	Observed Score, Mean (95% CI)	Arms After Treatment <sup>a</sup>	P Value
ICG						
CGT	74	46.1 (44.0–48.2)	64	22.8 (19.5–26.0)	-5.52	.01
IPT	TT.	46.0 (43.8–48.2)	99	28.0 (25.2–30.9)		
WSAS						
CGT	89	22.3 (19.7–24.9)	63	10.7 (8.3–13.1)	-4.44	900.
IPT	72	21.8 (19.5–24.2)	99	14.0 (11.5–16.5)		
GRAQ						
CGT	63	23.9 (20.7–27.1)	62	15.9 (12.8–19.0)	-4.04	60.
IPT	89	23.9 (20.5–27.3)	62	18.5 (15.3–21.8)		
BDI						
CGT	62	22.4 (19.9–24.8)	62	13.5 (11.2–15.9)	-2.14	.18
IPT	71	20.5 (18.5–22.4)	65	14.0 (12.0–16.1)		

Abbreviations: BDI, Beck Depression Inventory; CGT, complicated grief treatment; GRAQ, Grief-Related Avoidance Questionnaire; ICG, Inventory of Complicated Grief; IPT, interpersonal psychotherapy; WSAS, Work and Social Adjustment Scale.

<sup>&</sup>lt;sup>a</sup>Estimated difference between CGT and IPT at week 20 was obtained using a linear mixed-effects model based on longitudinal measurements of each secondary outcome.